# WWINMAN<sup>®</sup>

## WINMAN Kontrol Vanası /Control valve (3/2 way , 5/3 way)

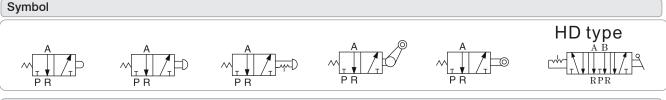
### CM3 Series



Specification				
Model	CM3□-05	CM3□-06	CM3[-08	
Operating	External control			
Fluid	Air ( to be filtered by 40 $\mu$ m filter element )			
Pressure range	0~1.0MPa (0~10 bar) ( 0~145 psi)			
Proof pressure	1.5MPa(15 bar) (215psi)			
Temperature	-20~70 🗆			
Valve type [Note1]	3 port 2 position			
Orifice size	2.0mm <sup>2</sup>	2.5mm <sup>2</sup>	15.0mm <sup>2</sup>	
Cv	0.11	0.14	0.84	
Port size [Note 2]	M5X0.8	1/8"	1/4"	
Material of body	Aluminum alloy			

[Note1] HD series are 5/3 way.

[Note 2] PT thread, G thread and NPT thread are available.



#### Product feature

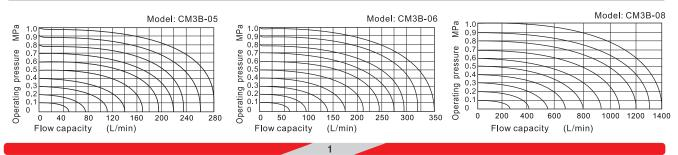
1. The external force required by changing the direction of the series of CM3B, CM3V, CM3L and CM3R is provided by external mechanism, which ca be used for position test or limit switch.

- 2. The series of CM3PF, CM3PM, CM3PMS, CM3PMX, CM3PL, CM3PP, CM3HS, CM3HD and CM3Y are operated manually, owning control joints with several structure forms and suitable for application under different conditions.
- 3. Shut-off structure has good tightness and is sensitive in direction changing and lubricant is not necessary.
- 4. Multi-mounting makes it convenient to install and apply.
- 5.The control joints of series of CM3L, CM3V, CM3R and CM3Y are made of metal which has long service life and more reliable and steady performance.
  6. CM3PMS. CM3PMX Series have metallic guard, it can protect the push cup, to avoid misact due to outside force touching the push cup. So they can be used more reliably.

#### **Ordering Code**

	1	2345			
Valve's type	Model	Port size	Button color	Thread type	
	B: Basic type		No this code	M5	1/8" 1/4"
	R: Roller type				
	L: Roller with free return type			Blank: P No this code G: G T: NPT	
	V: Vertical type				
	Y: Lever typer				
	PL: Latching type	05: M5	R: Red		
CM3: CM type 3/2 5/3 way	PP: Protruding type	06: 1/8"			Blank: PT
	PF: Flat type	08: 1/4"	4" R: Red G: Green B: Black Y: Yellow		
	PM: Mushroom type				
	PMS: Mushroom type(with guard)				
	PMX: Big mushroom type(with guard)				
	HS: Selector type				
	HD: Double-selector type				

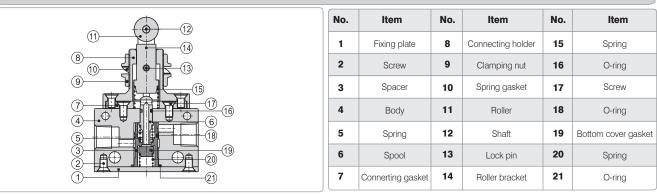
#### Flow chart



## WINMAN Kontrol Vanası /Control valve (3/2 way, 5/3 way)

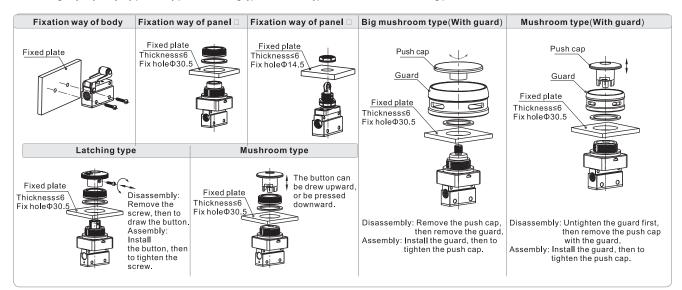
#### **CM3V** Series

### Inner structure



### Installation and operation

1. Mounting way : by body, by panel I, by panel II, latching type, mushroom type. Please refer to the following picture:



2. The control set is made of engineering plastic which only allows manual operation and switching valves through metal impact is forbidden.

 The series of CM3B, CM3L, CM3V, CM3R, CM3PMS, CM3PMS, CM3PFX, CM3PF, CM3PP get the function of automatic restoration. The hand valves of CM3Y, CM3HS, CM3HD, CM3PL are in type of manual restoration. CM3PL will be restored by turning the revolve button after being pressed into orientation.

4. Pay attention to the reversing stroke. The reversing stroke can not surpass its stroke stipulated in stroke control table when the direction-change of the valve is forced by any external forces, otherwise it will cause the damage of the valve.

Model	Spool stroke	Buttom (Roller \ Handle ) stroke	Model	Spool stroke	Buttom (Roller \ Handle ) stroke
CM3B05(06)	1.5~3.0	-	CM3B08	2.4~4.0	_
CM3R05(06)	1.5~2.5	3.0~4.8	CM3R08	2.4~3.2	6.8~9.0
CM3L05(06)	1.5~2.3	3.0~4.8	CM3L08	2.4~3.2	7.2~9.7
CM3V05(06)	1.5~3.0	2.7~4.2	CM3V08	2.4~4.0	2.6~4.2
CM3Y05(06)	1.5~2.5	3.0~4.8	CM3Y08	2.4~3.2	6.8~9.0
CM3PL05(06)	1.5~2.5	4.0~5.0	CM3PL08	2.4~3.5	4.0~5.0
CM3PP05(06)	1.5~3.0	4.0~5.5	CM3PP08	2.4~4.0	4.0~5.5
CM3PF05(06)	1.5~3.0	4.0~5.5	CM3PF08	2.4~4.0	4.0~5.5
CM3HS05(06)	1.5~3.0	4.0~5.5	CM3HS08	2.4~4.0	4.0~5.5
CM3HD05(06)	1.5~3.0	4.0~5.5	CM3HD08	2.4~4.0	4.0~5.5
CM3PM05(06)	1.5~3.0	4.0~5.5	CM3PM08	2.4~4.0	4.0~5.5
CM3PMS05(06)	1.5~3.0	4.0~5.5	CM3PMX08	2.4~4.0	4.0~5.5
CM3PMX05(06)	1.5~3.0	4.0~5.5	CM3PMX08	2.4~4.0	4.0~5.5

5. The CM3L can only switch the valve in single direction ( impact from left to right ). The impact from the

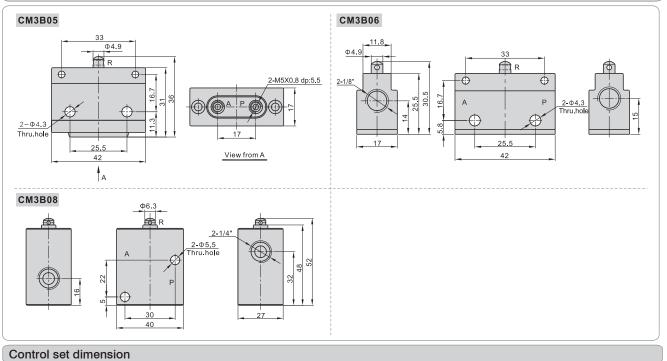
other direction ( from right to left ) is invalid.

6. Control joint combination can be ordered individually. Please refer to external specification.

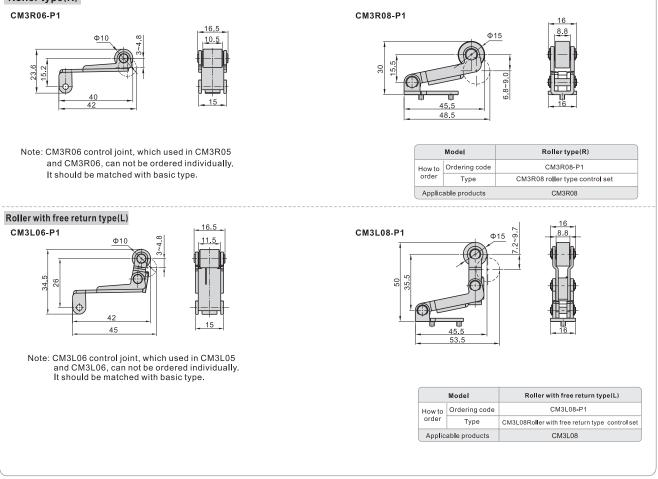
## WINMAN Kontrol Vanası /Control valve (3/2 way, 5/3 way)

#### CM3 Series

### Dimension (Basic type)




## Roller type(R)



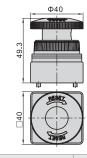
## WINMAN Kontrol Vanası /Control valve (3/2 way , 5/3 way)

#### CM3 Series



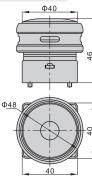
Latching type(PL)

## WINMAN Kontrol Vanası /Control valve (3/2 way , 5/3 way)



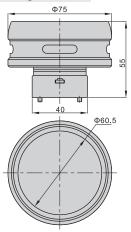
Model		Latching type(PL)		
How to order	Ordering code	CM3PL06-P2		
	Туре	CM3PL latching type control set(re		
Applicable products		CM3PL05 CM3PL06 CM3PL08		

## Mushroom type(with guard)(PMS)

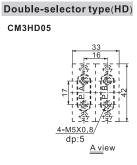


Model		Mushroom type(with guard)(PMS)
	Ordering code	CM3PMS06-P1
	Туре	CM3PMS mushroom type control set(green with guard)
	Ordering code	CM3PMS06-P2
How to order	Туре	CM3PMS mushroom type control set(red with guard)
	Ordering code	CM3PMS06-P3
	Туре	CM3PMS mushroom type control set(black with guard)
	Ordering code	CM3PMS06-P4
	Туре	CM3PMS mushroom type control set(yellow with guard)
Applicable products		CM3PMS05 CM3PMS06 CM3PMS08

#### Big mushroom type(with guard)(PMX)



Model		Big mushroom type(with guard)(PMX)		
	Ordering code	CM3PMX06-P1		
	Туре	CM3PMX big mushroom type control set(green with guard)		
	Ordering code	CM3PMX06-P2		
How to order	Туре	CM3PMX big mushroom type control set(red with guard)		
	Ordering code	CM3PMX06-P3		
	Туре	CM3PMX big mushroom type control set(black with guard)		
	Ordering code	CM3PMX06-P4		
	Туре	CM3PMX big mushroom type control set(yellow with guard)		
Applicable products		СМЗРМХ05 СМЗРМХ06 СМЗРМХ08		



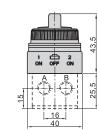




Φ24.5

42

P







CM3HD08

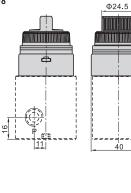
C.

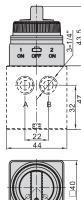
CM3HD06

3-1/8"

Ţ

ф





A B T

45° 45°

Model		Double-selector type(HD)		
	Ordering code	CM3HD06-P1		
	Туре	CM3HD double-selector type control set(green)		
	Ordering code	CM3HD06-P2		
How to order	Туре	CM3HD double-selector type control set(red)		
	Ordering code	CM3HD06-P3		
	Туре	CM3HD double-selector type control set(black)		
	Ordering code	CM3HD06-P4		
	Туре	CM3HD double-selector type control set(yellow)		
Applicable products		CM3HD05 CM3HD06 CM3HD08		

Note: CM3HD control joint can be ordered individually, but should be matched with the body of CM3HD.